

RECTANGULAR CONNECTORS

FCN-360 SERIES

■ FEATURES

- Many applications
 Various connectors are available for connection by means of soldering, wire wrapping, crimping, PC board mounting, and insulation displacement connection (IDC). The user can choose a plug and jack combination that best meet each application.
- Small size for high-density mounting
 The connectors are small with a contact and terminal pitch of 2.54 mm (0.100 in.) between pins and between rows and are thus well suited for high-density mounting.
- Sturdy shell guides Sturdy shell guides are used to prevent mismating and to protect the pins.
- Excellent cost performance
 Streamlined design and automated manufacturing, including use of partial solder plating, provide excellent cost performance.



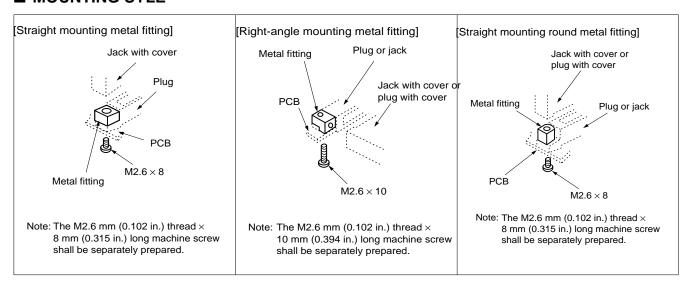
■ SPECIFICATIONS

	Item	Specification		
Operating to	emperature range	−55°C to +85°C		
Current Rating		DC 3 A (IDC type: 1 A)		
Voltage Ra	ting	AC 250 V		
Contact res	istance	15 mΩ max. (DC 6 V, 0.3 A)		
Insulation re	esistance	1000 MΩ min. (DC 500 V)		
Dielectric wit	hstanding voltage	AC 500 V for 1 minute		
Insertion for	rce	2.5 kg max. (8 contacts), 20 kg max. (64 contacts)		
Withdrawal force		0.3 kg min. (8 contacts), 2.3 kg min. (64 contacts)		
	Soldering	φ0.60 mm (0.024 in.) max, AWG #23 or less		
	Wire-wrapping	φ0.32 mm (0.013 in.) to φ0.26 mm (0.010 in.), AWG #28 to #30		
Applicable wire	Crimping	Standard contacts ϕ 0.51 mm (0.020 in.) to ϕ 0.32 mm (0.013 in.), AWG #24 to #28, insulator ϕ 1.2 mm (0.047 in.) max. Contacts for thick wires ϕ 0.64 mm (0.025 in.) to ϕ 0.32 mm (0.013 in.), AWG #22 to #28, insulator ϕ 1.7 (0.067 in.) max.		
	IDC	Flat cable 1.27 mm (0.050 in.) pitch, AWG #28 (stranded wire), AWG #30 (solid wire)		
Applicable I	PC board	1.6 mm (0.063 in.) standard thick		

■ MATERIALS

Item	Material
Insulator	Polyester (363J: PC94V-2)
Conductor	Copper alloy
Plating	Gold plating, silver plating

ACCESSORIES ■ MOUNTING SYLE



■ SELECTION OF METAL FITTINGS ACCORDING TO COMBINATION OF CONNECTORS AND COVERS

	Jack			Cover mounting side								
			36	1J	36	2J	36	3J	36	4J	36	7J
Plug			With cover	Without cover	With cover	Without cover	With cover	Without cover	With cover	Without cover	With cover	Without cover
Metal	361P	Metal fitting part	FCN-360A4	FCN-360A5	FCN-360A4	FCN-360A5	FCN-360A4	FCN-360A5	FCN-360A4	FCN-360A5	_	FCN-360A5
fitting	362P		FCN-360A1	FCN-360A6	FCN-360A1	FCN-360A6	FCN-360A1	FCN-360A6	FCN-360A1	FCN-360A6	_	FCN-360A6
mounting side	364P	number	FCN-360A1	FCN-360A6	FCN-360A1	FCN-360A6	FCN-360A1	FCN-360A6	FCN-360A1	FCN-360A6	_	FCN-360A6
	365P		FCN-360A2	FCN-360A3	FCN-360A2	FCN-360A3	FCN-360A2	FCN-360A3	FCN-360A2	FCN-360A3	1	FCN-360A3

		Plug		Cover mounting side					
			36	61P 361P		364P			
Jack			With cover	Without cover	With cover	Without cover	With cover	Without cover	
	361J		FCN-360A4	FCN-360A5	_	FCN-360A7	_	FCN-360A7	
	362J	Metal fitting part number	FCN-360A4	FCN-360A5	_	FCN-360A7	_	FCN-360A7	
Metal fitting	363J		FCN-360A4	FCN-360A5	_	FCN-360A7	_	FCN-360A7	
mounting	364J		FCN-360A4	FCN-360A5	_	FCN-360A7	_	FCN-360A7	
side	365J		FCN-360A10 (FCN-360A8)	FCN-360A9	_	FCN-360A9	_	FCN-360A9	
	367J		FCN-360A4	FCN-360A5	_	FCN-360A7	-	FCN-360A7	

Note: When the jack or plug without a cover (shaded part) is used, have M2.6 \times 8 mm machine screws ready inorder to tighten the connector.

■ SHAPES AND DIMENSIONS OF METAL FITTINGS

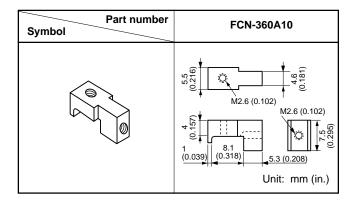
1.Straight Mounting Metal Fittings

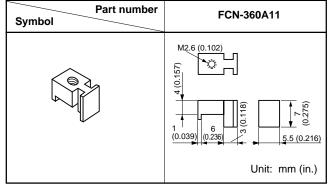
Shape	Part number Symbol	FCN-360A1	FCN-360A6
M2.6 (0.102) S (0.216) Unit: mm (in.)	A	5.3 (0.208)	6.3 (0.248)

2. Right-angle Mounting Metal Fittings

Shape	Part number Symbol	FCN-360A2	FCN-360A3
M2.6 (0.102)	В	3 (0.118)	4 (0.157)
5.5 (0.216) Unit: mm (in.)	С	9 (0.354)	10 (0.393)

Shape	Part number Symbol	FCN-360A8	FCN-360A9
M2.6 (0.102) (25)	В	5.3 (0.208)	6.3 (0.248)
© B 5.4 (0.212) Unit: mm (in.)	С	13.3 (0.523)	14.3 (0.526)





3. Straight Mounting Round Metal Fittings

Shape	Symbol Part number	FCN-360A4	FCN-360A5	FCN-360A7
M2.6 (0.102) (a) (0.102) (b) (0.206)	D	7.1(0.279)	9.9 (0.389)	8.1 (0.318)
Unit: mm (in.)				

FCN-360 Series

Japan

International

Headquarter

Offices

Fujitsu Component Limited Gotanda-Chuo Building

3-5, Higashigotanda 2-chome, Shinagawa-ku

Fujitsu Components Tokyo 141, Japan Tel: (81-3) 5449-7010 Fax: (81-3) 5449-2626

Email: promothq@ft.ed.fujitsu.com

Web: www.fcl.fujitsu.com

North and South America

Fujitsu Components America, Inc. 250 E. Caribbean Drive Sunnyvale, CA 94089 U.S.A. Tel: (1-408) 745-4900 Fax: (1-408) 745-4970

Email: marcom@fcai.fujitsu.com

Web: www.fcai.fujitsu.com

Europe

Fujitsu Components Europe B.V.

Diamantlaan 25 2132 WV Hoofddorp Netherlands Tel: (31-23) 5560910

Fax: (31-23) 5560950 Email: info.marketing@fceu.fujitsu.com

Web: www.fceu.fujitsu.com

Asia Pacific

Fujitsu Components Asia Ltd. 102E Pasir Panjang Road #04-01 Citilink Warehouse Complex

Singapore 118529 Tel: (65) 375-8560 Fax: (65) 273-3021 Email: fcal@fcal.fujitsu.com www.fcal.fujitsu.com

© 2001 Fujitsu Components America, Inc. All company and product names are trademarks or registered trademarks of their respective owners. Rev. 09/2001